Sovereign Staff Retirement Fund

Conservative Fund

Fund Update for the year ended 31 March 2023

This fund update was first made publicly available on: 28 June 2023

What is the purpose of this update?

This document tells you how the Conservative Fund has performed and what fees were charged. The document will help you to compare the fund with other funds. The Trustees of the Sovereign Staff Retirement Fund prepared this update in accordance with the Financial Markets Conduct Act 2013. This information is not audited and may be updated.

Description of this fund

The Conservative Fund invests in quality New Zealand and offshore fixed interest securities and cash. The fund may also have a small exposure to Australasian and International Equities. This is to ensure that the fund can achieve a modest level of growth over the long term. The fund is more suitable for risk-averse members seeking stability with the ability to achieve some growth over the long term. It would suit members approaching retirement who wish to reduce the possibility of negative returns.

The investment objective of the fund is to provide a long term real return of inflation plus 1.75% p.a. where inflation is measured by the Consumer Price Index. The Conservative Fund invests in the ANZ Investments Multi-Asset-Class Scheme Conservative Balanced Fund.

Total value of the fund	\$6,876
Number of investors in the fund	1
The date the fund started	01 June 2000

What are the risks of investing?

Risk Indicator for the Conservative Fund

Lower risk	1	2	3	4	5	6	7	Higher risk
Potentially lower returns								Potentially higher returns

The risk indicator is rated from 1 (low) to 7 (high). The rating reflects how much the value of the fund's assets goes up and down. A higher risk generally means higher potential returns over time, but more ups and downs along the way.

To help you clarify your own attitude to risk, you can seek financial advice or work out your risk profile at http://www.sorted.org.nz/tools/investor-kickstarter

Note that even the lowest category does not mean a risk-free investment, and there are other risks that are not captured by this rating.

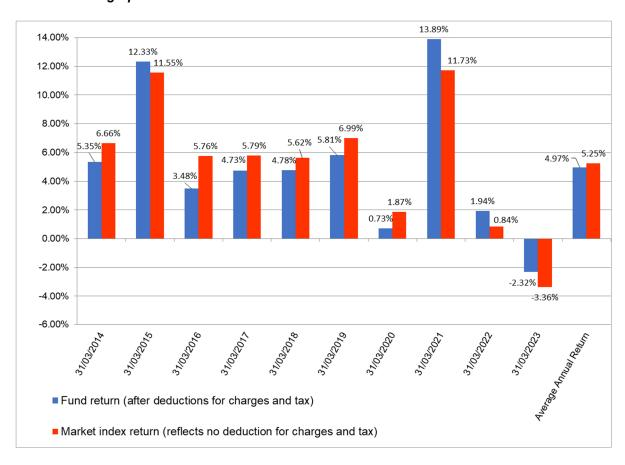
The risk indicator is not a guarantee of a fund's future performance. The risk indicator is based on the returns data for a 5 year period to 31 March 2023. While risk indicators are usually relatively stable, they do shift from time to time. The risk indicator will continue to be updated in future fund updates.

How has the fund performed?

	Average over past 5 years	Past year
Annual return	3.86%	-2.32%
(after deductions for charges and tax)		
Annual return	4.78%	-2.74%
(after deductions for charges but before tax)		
Market index annual return	3.48%	-3.36%
(reflects no deductions for changes and tax)		

The market index return is based on the target investment mix asset allocation weighted sum of the asset class market index return over the period. The current target investment mix and asset class market indices are each as described in the Statement of Investment Policy and Objectives (SIPO). Additional information about the market index is available on the offer register at http://www.business.govt.nz/disclose/ (search for Sovereign Staff Retirement Fund).

Annual return graph



This shows the return after fund charges and tax for each of the last 10 years ending 31 March. The last bar shows the average annual return for the last 10 years, up to 31 March 2023.

Important: This does not tell you how the fund will perform in the future.

What fees are investors charged?

Investors in the Conservative Fund are charged fund charges. In the year to 31 March 2023 these were:

	% of net asset value
Total fund charges ¹	0.00%
Which are made up of:	
Total management and administration charges	0.00%
Including:	
Manager's basic fee	0.00%
Other management and administration charges	0.00%
Total performance-based fees	0.00%
Other charges	Dollar amount per investor
	\$0.00

Investors may also be charged individual action fees for specific actions or decisions (for example, for withdrawing from or switching funds). Such fees are not currently charged for the Conservative Fund.

Small differences in fees and charges can have a big impact on your investment over the long term.

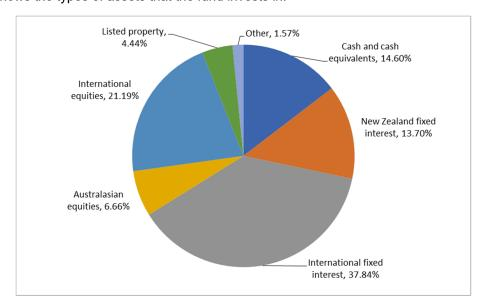
Example of how this applies to an investor

John had \$10,000 in the fund at the start of the year and did not make any further contributions. At the end of the year, John received a return after fund charges were deducted of -\$232 (that is -2.32% of his initial \$10,000). John did not pay any other charges. This gives John a total return after tax of -\$232 for the year.

What does the fund invest in?

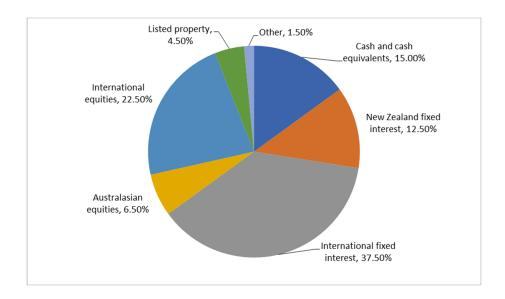
Actual investment mix

This shows the types of assets that the fund invests in.



Target investment mix

This shows the mix of assets that the fund generally intends to invest in.



Top 10 investments

	Name	Percentage of net asset value of the fund	Туре	Country	Credit rating (if applicable)
1	ANZ Investments Multi- Asset-Class Scheme Conservative Balanced Fund	98.69%	Diversified fund	New Zealand	

The top 10 investments make up 98.69%² of the net asset value of the fund.

Currency hedging

As noted, the Conservative Fund invests in the ANZ Investments Multi-Asset-Class Scheme Conservative Balanced Fund, which uses currency hedging. Currency hedging information for that fund can be found here/hedging/here/hedging/here/hedging/here/hedging/here/hedging/here/hedging/here/hedging/here/hedging/here/hedging/here/hedging/here/hedging/here/hedging/here/hedging/here/hedging/here/hedging/here/hedging/hedgin

Key personnel

This shows the directors and employees who have the most influence on the investment decisions of the fund.

Name	Current position	Time in	Previous or other position	Time in
		current		previous or
		position		other position
Linda Page	Investment	4 years and	Chief Financial Officer, AIA	4 years and 9
	Committee	1 month	(current position)	months
	member		and	
			Acting Chief Financial Officer	1 year and 11
			(previous position)	months

Name	Current position	Time in current position	Previous or other position	Time in previous or other position
Doune Connett	Investment Committee member	4 years and 1 month	Chief Risk Officer, AIA (current position) and	5 years and 1 month
			Asset & Liability Committee Member (previous position)	22 years and 5 months
Marco Welgemoed	Investment Committee member	4 years and 1 month	Appointed Actuary, AIA (current position)	4 years and 5 months
Nicholas Stanhope	Investment Committee member	4 years and 1 month	Chief Executive Officer, AIA (current position) and	7 years and 2 months
			Asset & Liability Committee Member (previous position)	4 years and 2 months

Further information

You can also obtain this information and some additional information from the offer register at http://www.business.govt.nz/disclose/ (search for Sovereign Staff Retirement Fund). As noted, the Conservative Fund invests in the ANZ Investments Multi-Asset-Class Scheme Conservative Balanced Fund. You can obtain Fund Update and other information on that fund here.

Notes

- 1. Fund charges are nil as they are paid from the Scheme's unallocated balance and not charged to investors
- 2. The top 10 is less than 100% due to tax payable amount being included as part of net asset value in the calculation.